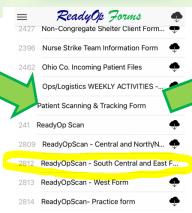
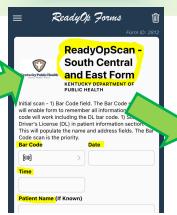
Patient Entry Login

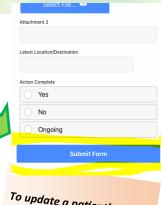
1. Login

2. Pick Form 3. Data Entry 4. Submit









Don't forget!

All data stored on KDPH cloud and NEVER on your device so it is HIPAA compliant in a disaster. 8 digit code assigned to each agency



* CAREFUL *

To update a patient's status or information, you must scan the patient's barcode.

Typing a name will result in multiple entries for the same patient.

Patient Tracking Administration Login

Unlike the data entry key, **Admin login** is for incident command to view and edit entries.

PT Tracking Dashboard is for big picture view entries in Real Time.



https://ky.readyop.com/

User ID and Password is the **same for all users at an agency**. Contact Vickie Siedel if you need it reset.

The Forms tab allows you to view, edit, and export entries to Excel. This is also the only place to view photos submitted with

entries.

